







MINI STANDY

Your daily support.

Mini Standy is a stabilizing standing frame for children and teenagers needing support to independently maintain an upright standing position.

Mini Standy contains without forcing and is available in 3 sizes.







Frame

no edge frame, in order to enable trunk rotation and side-arm motion. Height adjustable frame with "safety locking system". The knobs effectively maintain tightening through an internal mechanism that does not mark and ruin the tube.




Tools free

adjustment without tools but with special knobs, designed by Ormesa, with effective and safe grip.



Graduated bars

to help finding the right postural setting chosen by the therapist.



Pelvic support and thoracic support

independently adjustable in circumference, height and forward-backward. If the user has sufficient trunk control, the thoracic support can be removed.









Birch plywood table

designed for educational purposes and for supporting upper limbs, can be removed to facilitate upper limb and trunk exercises. Height, inclination and forward-backward adjustment.







Knee supports

with removable, washable padding and with holes for patella discharge. Independent height, forward-backward, rotation and abductive adjustments.





Heel stops width and depth adjustments.



Birch plywood platform wide and safe reference.






Twin swivel wheels

75 mm diameter twin swivel wheels, with rear brakes. The wheels allow movement from one room to another, even during use.



other components



944 Circumference reducers each 3 cm thick, can be inserted into supports for thinner users.



865 Multiadjustable headrest with height, inclination and forward-backward adjustment knobs.





Mini Standy sizes and weight

A: base encumbrance

B: length encumbrance

C: platform to table height

D*: overall width

E: platform to knee pads height

F: platform to pelvic support height

G: platform to thoracic support height

L: minimum circumference of supports

M: user height

Total weight

Maximum load

size 1

60 cm from 74 to 86 cm

from 49 to 77 cm

64 cm

from 14 to 26 cm

from 41 to 55 cm

from 53 to 72 cm

60 cm

from 75 to 100 cm

19 kg

35 kg

size 2

70 cm

from 78 to 90 cm from 59 to 87 cm

65 cm

from 14 to 32 cm

from 52 to 68 cm

from 67 to 94 cm

65 cm

from 95 to 125 cm

21 kg

45 kg

size 3

80 cm

from 83 to 95 cm

from 69 to 100 cm

70 cm

from 14 to 42 cm

from 62 to 86 cm


from 82 to 110 cm

70 cm

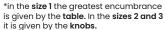
from 120 to 150 cm

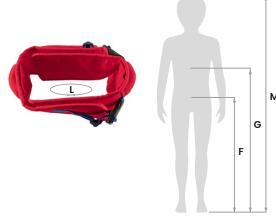
23 kg

55 kg









Make sure that measures F and G indicated in the figure do not exceed the suggested range indicated for the supports.





A special thanks to the families who participated with enthusiasm in our project. It is thanks to our customers and their stories that we find the energy and stimuli to evolve day by day.