



Juditta



# Juditta

# An evolution in comfort.

Juditta is a tilting and reclining wheelchair specially designed and built by Ormesa for adult and elderly patients who need an extended or permanent stay in a wheelchair or in bed.

It is a sitting system recommended for individuals with different levels of disability; it even adapts to the most complex cases It allows to assume a stable and comfortable position and to prevent incorrect or pathologic attitudes.

The **seat's viscoelastic cords** adapt to each i**ndividual user's anatomy** and prevent rubbing and pressure sores.

Its particular structure allows breathability, hygiene and comfort.





# Hygenic and breathable Special coating material



# Ergonomic sitting

Supports and holds shapes

## **Ergonomic backrest**

it holds the shapes of the user. The special structure of the backrest gives a proper alignment to the trunk and **it doesn't generate any pressure on the spine.** 

It also offers a high level of stability without the need of side supports. It holds deformities and prevents retractions.

It relieves and redistributes the pressure and increases the sitting position tolerance

Backrest adjustable in height to adapt to the different dimensions of users.

### Seat

The **special cover of the seat** and the slight tilt prevent the user from sliding forward.

The leg and backrest mechanical joints are close to the physiological ones. When you change the tilt of the leg rest and backrest, otherwise unavoidable slips are not created.





## Multiadjustable headrest

The structure and dimensions of the headrest provide stability to the user without obstructing the lateral movement of the head. The headrest follows the shape of the backrest; thus assuring the proper alignment between head and trunk.

The high excursion in depth and the wide lateral translation of the headrest satisfy the user's specific needs and allow following his head in a decentralized position compared to the alignment of trunk and pelvis. All the adjustments facilitate and sustain the visual orientation of the subject.



Adjustable in height.



Adjustable in depth.



Adjustable in tilt.



Adjustable in lateral translation.

## Confortable

## Distributed pressure discharge

The tilt and recline positively affect blood pressure by improving oxygenation in the skin and muscle tissues.



Without a seated person.





With a seated person.



Weight is well distributed between the seat and backrest, excluding pressure peaks on the ischial area.

The viscoelastic material of the seat and backrest follows the anatomy of the user adapting to it without generating any pressure and/or rubbing.

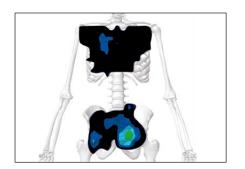
Juditta sitting shape and cover **avoid pressures along the spine.** 





Clinical observations carried out on Juditta show an optimal redistribution of the body weight. It entails the reduction of pressure peaks and prevents from the risk of generating pressure sores.

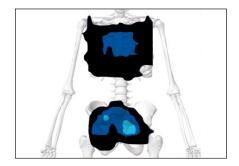




## Juditta, our seating concept for those patients who need to maintain the laying position for a long time

The special viscoelastic cords adapt themselves to the shapes and weight of the user, it increases back rest and seat contact area and generate a considerable reduction of the pressure peaks.

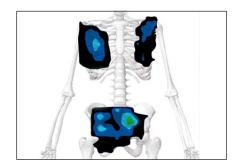
Juditta: max. tilting, max. backrest recline, lifted foot rests. Patient (average adult) just positioned.



### **Extended pressure discharge**

Even after one hour and 30 minutes from positioning the user the special viscoelastic cords continue to maintain their shaping feature and the pressure loading decreases.

Juditta: max tilting, max backrest recline, lifted foot rests. Patient (average adult) positioned by 90 minutes.



### No pressure loading on the vertebral bodies

On the left we see a safety situation for the user with limited pressure discharge. When removing the upholstery there are no pressures along the spinal tract. This makes Juditta particularly suitable for people suffering from inflammation and skin changes in the area of the spine.

Juditta: results without upholstery.









Leg rest

removable, turning adjustable in tilt with no efforts thanks to gas spring.





**Foot rests** 

revolving and adjustable in height.



## Seat adjustable in depth

on four positions, maintaining the same recline degrees of the backrest on the 4 levels of depth.



### **Drum brakes**

single control drum **red** and additional **black** pedal for overcoming steps.



### **Armrests**

padded and easily and stably adjustable in height thanks to the lever.



## Sides with scissor opening

thanks to the special joint, the armrests are positioned behind the backrest, eliminating completely all obstacles to the transfer.



**Backrest** folding for transportation.



## Backrest, adjustable in tilt by levers with safety pin. The pin allows blocking the levers to maintain the proper adjustment for the user.



### **Push handle**

adjustable in tilt/height. It helps the care-giver in handling it even when Juditta is in the lying down position.

# Breathable, durable and

## Made of high quality Italian fabric



available even with white frame



available even with **black frame** 

# l long lasting upholstery

Easy to remove for washing

- > Fire-proof: its fire-proof properties are inherent to the yarn and they do not come from any additional treatments.
- > Recyclable: production cycle with low environmental impact.
- > Martindale method: maximum resistance to rubbing: 100.000 cycles. UNI ENI ISO 12947.
- > Oeko-Tex Certificate: for all fabrics that are in direct contact with the skin, to guarantee quality and safety for health.
- > Long-lasting and highly resistant colours: they are resistant to sweat, light, dry cleaning and washing machine (see its Use and Instruction manual).









# Three tilting models

## for the different environments



**B12** 

for indoor use, with four 5 inches solid swivelling wheels, brakes on rear wheels.



**B30** 

with 8 inches front solid swivelling wheels and 12 inches rear wheels; drum brakes operated by a single control pedal and pedal to climb steps.



**B60** 

with 8 inches front solid wheels and 22 inches rear wheels with brake. Anti-tip device and pedal to climb steps.

On request available set of hand brakes with single lever, for rear wheels (MOD 905).



# Components



**824-R Reclinable tray**Adjustable in tilt, backwards-forwards, with security block.

It is made by resistant and hygienic material, design with no edges, it doesn't keep residual food.



894 45° Pelvic belt



**834 Padded abduction block** Adjustable in height and backwards-forwards.



**892 Footplate covering** Padded and removable.



**896 Tray 824 covering** Padded and removable.



**905 Set of hand brakes with single lever** for rear wheels, only for B30 and B60.

# Components



**914 Footrest lock**Locks the two footrests together to form one unit.



**916 Padded leg panel** Alternative to the calf rests.



**932 Anti-tip device**Only for B30 (as standard on B60).



**933 IV Pole**Only for B30 and B12.



**936 Headrest cover** removable. In combination with the upholstery.



938 Water-proof cover

# Juditta B12 sizes and weight

A: seat bottom width

B: seat bottom depth

C: backrest width

D: overall width

H: seat bottom inclination-tilt

I: backrest inclination

Total weight

Max capacity

User height

size 36
36 cm
40-43-46-49 cm
47 cm
60 cm
from 10° to 35°
from 10° to 38°

from 10° to 38°	
37 kg	
120 kg	
from 140 to 190 cm	
from 140 to 190 cm	

### size 40

40	-43-	-46	-49	cm

47 cm 60 cm

from 10° to 35° from 10° to 38°

37 kg

120 kg from 140 to 190 cm

### size 45

40-43-46-49 cm

52 cm 65 cm

45 cm

from 10° to 35°

from 10° to 38° 39 kg

130 kg

from 140 to 190 cm

### size 50

50 cm

40-43-46-49 cm

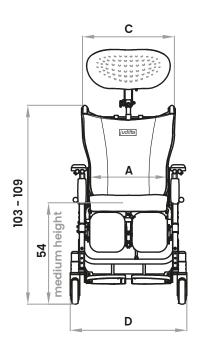
57 cm 70 cm

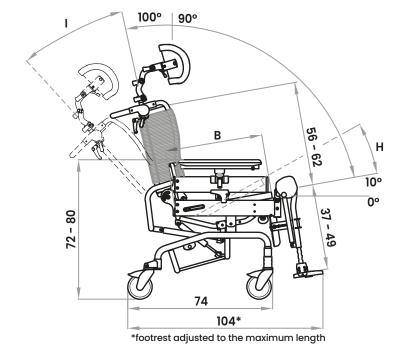
from 10° to 35°

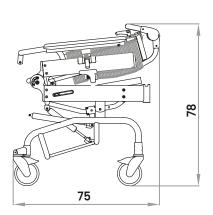
from 10° to 38°

40 kg 140 kg

from 140 to 190 cm







# Juditta B30 sizes and weight

A: seat bottom width

B: seat bottom depth

C: backrest width

D: overall width

H: seat bottom inclination-tilt

I: backrest inclination

Total weight

Max capacity

User height

Si	ze	36	
36	cm		

40-43-46-49 cm

47 cm 62 cm

from 10° to 35°

from 10° to 38°

38 kg 120 kg

from 140 to 190 cm

### size 40

40 cm 40-43-46-49 cm

47 cm

62 cm

from 10° to 35° from 10° to 38°

38 kg

120 kg

from 140 to 190 cm

### size 45

45 cm 40-43-46-49 cm

52 cm

67 cm

from 10° to 35°

from 10° to 38°

41 kg 130 kg

from 140 to 190 cm

### size 50

50 cm

40-43-46-49 cm

57 cm

72 cm

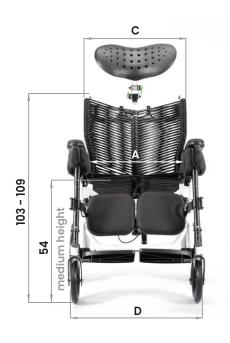
from 10° to 35°

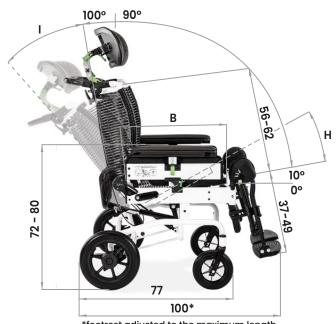
from 10° to 38°

42 kg

140 kg

from 140 to 190 cm







# Juditta B60 sizes and weight

A: seat bottom width

B: seat bottom depth

C: backrest width

D: overall width

H: seat bottom inclination-tilt

I: backrest inclination

Total weight

Max capacity

User height

### size 36

36 cm

40-43-46-49 cm

47 cm

69 cm

from 10° to 35° from 10° to 38°

40 kg

120 kg

from 140 to 190 cm

### size 40

40 cm

40-43-46-49 cm 47 cm

69 cm

from 10° to 35°

from 10° to 38°

40 kg

120 kg

from 140 to 190 cm

### size 45

45 cm

40-43-46-49 cm 52 cm

74 cm

from 10° to 35°

from 10° to 38°

42 kg

130 kg

from 140 to 190 cm

#### size 50

50 cm

40-43-46-49 cm

57 cm

79 cm

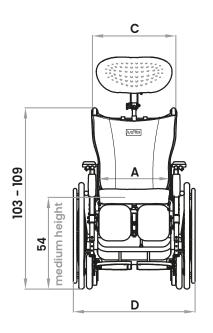
from 10° to 35°

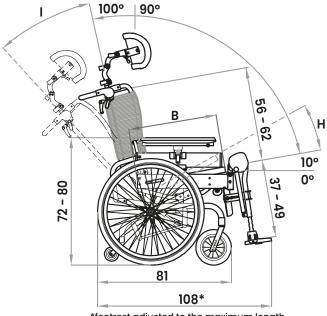
from 10° to 38°

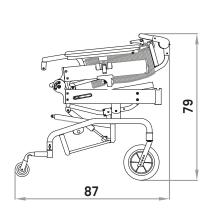
43 kg

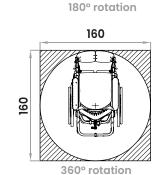
140 kg

from 140 to 190 cm









125

\*footrest adjusted to the maximum length





A special thanks to the families who participated with enthusiasm in our project. It is thanks to our customers and their stories that we find the energy and stimuli to evolve day by day.